
# P50 APARTMENT COMPACTOR

The P50 is a powerful solution for multi-story buildings where space is limited, efficiently compacting waste at a ratio of 4:1 saving space and time.



**PSI WASTE** EQUIPMENT SERVICES, INC. Controlled By VERSA-PA




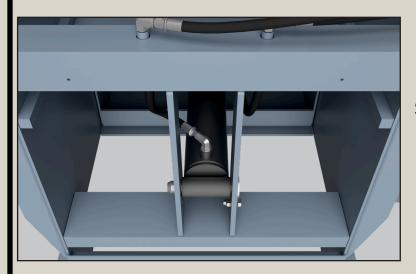
## **SPECIFICATIONS**

P50 SPECIFICATIONS:	5HP
CHARGEBOX	
MANUFACTURER RATING (CY)	0.43
STANDARD INDUSTRY RATING (CY)	0.29
CLEAR TOP OPENING (INCHES)	22.63L X 28W
CAPACITY PER HOUR (CY)	52
PERFORMANCE	
CYCLE TIME (SECS)	20
NORMAL FORCE (LBS)	15,708
PACK-OUT FORCE (LBS)	18,221
NORMAL RAM FACE FORCE (PSI)	27.1
PACK-OUT RAM FACE FORCE (PSI)	31.5
RAM PENETRATION (INCHES)	5
WEIGHT (LBS)	1,876
ELECTRICAL	
TRI-VOLT MOTOR 208/230/460	5HP
ELECTRIC CONTROL VOLTAGE	120V
UL® LISTED PANEL CAN BE RELOCATED FOR PROPER NEC CLEARANCE.	
NEMA 3R ENCLOSURE - ALL CIRCUITS FUSED.	
STANDARD CONTROLS: MANUAL OFF AUTO, START, REVERSE, E-STOP, FULL LIGHT	
HYDRAULIC	
HYDRAULIC PUMP CAPACITY (GPM)	6
NORMAL SYSTEM PRESSURE (PSI)	1,250
MAXIMUM SYSTEM PRESSURE (PSI)	1,450
OIL CAPACITY (GAL) INTEGRAL POWER UNIT	12
HYDRAULIC CYLINDERS	4" BORE
	2" ROD
LOW PRESSURE, LARGE BORE HYDRAULIC SYSTEM REDUCES WEAR AND TEAR.	
OPTIONAL REMOTE POWER UNIT AVAILABLE IN 1PHASE AND 3PHASE	
STRUCTURAL	
CHARGEBOX SIDES	1/4" PLATE
CHARGEBOX FLOOR	3/8" PLATE
RAM SIDES	1/4" PLATE
RAM FLOOR	3/8" PLATE
RAM TOP AND SLIDER PLATE	1/4" PLATE
RAM FACE	3/8" PLATE
HOPPER FLARE	3/8" PLATE
HOPPER SIDES	10GA SHEET
MADE IN THE USA WITH HIGH QUALITY USA STEEL.	
ALL SHEET IS A36.	
MEETS ANSI Z245.21 AND APPLICABLE OSHA REGULATIONS.	
WARRANTY- 1 YEAR LABOR, 2 YEARS PARTS, 3 YEARS STRUCTURAL. SEE MANUAL FOR DETAILS.	

### **FEATURES**

Open design allows for easy access and maintenance. All hose fittings are accessible with the ram at any position.





Self-cleaning chargebox floor prevents backpack and allows air circulation to reduce trapped moisture.

Features Versa-Pak EX control system that includes troubleshooting features, auto-shutdown timer, and full light. Versa-Pak EX also includes sleep mode to prevent activation late at night.



#### **FEATURES**

The P50 and Power Unit both include a pick up hook for safely moving the equipment during installation. (The P50 hook is removable.)





The P50 and power unit are made to be easily moved with a standard pallet jack.

Hopper design allows for maximum space when making inspections and repairs. Hoses can be changed without pulling compactor.



#### **FEATURES**



Hopper flange allows for bolt on deflectors and chute extensions when needed.

Side access hoppers are standard issue. These fit most applications and are available in left and right hand configurations. Provisions are made to swap access as needed.





Front access hoppers are for areas where side access is unobtainable. Common applications are inside nooks. They are also available in left and right hand configurations.

#### **INSTALLATION**

Space-saving features, stable lift points, maintenance-friendly access points, and panel placement options make installation simple and code compliant.

Hopper is specifically designed to allow ample room for containers and minimize gaps between walls and the compactor.



Universal single-sided latch makes changing containers easy. Remote power unit and/or panel are available to accommodate many layouts.

Runs quiet. Durable. Low maintenance. Easy to install and work on.

PSI Waste Equipment Services, Inc. 31130 Industry Drive, Bldg A Tavares, FL 32778 www.psiwaste.com



Family Owned and Operated Est. 2002. Made in USA. 352-742-4774 opt4 equipment@psiwaste.com